



How to Complete 2024 Open Enrollment Online via eBenefits

(Non-Medicare Retirees)

1. Go to the State Health Plan's website at www.shpnc.org. Click eBenefits blue box.

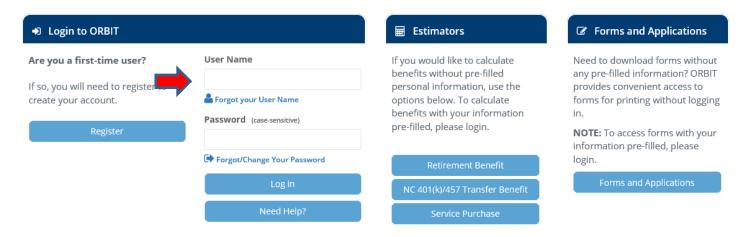


2. Click Retirees Using the ORBIT System.

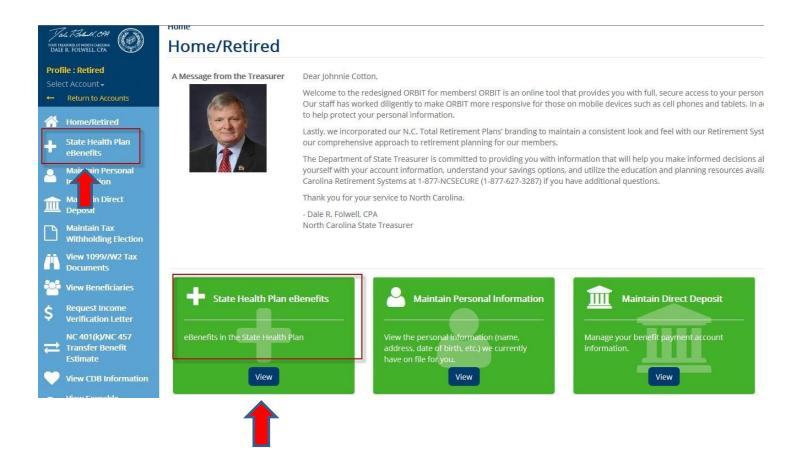




3. Enter your **ORBIT Username and Password** and then click **Log in**. If you can't remember your username and password, follow the steps to reset your username or password.

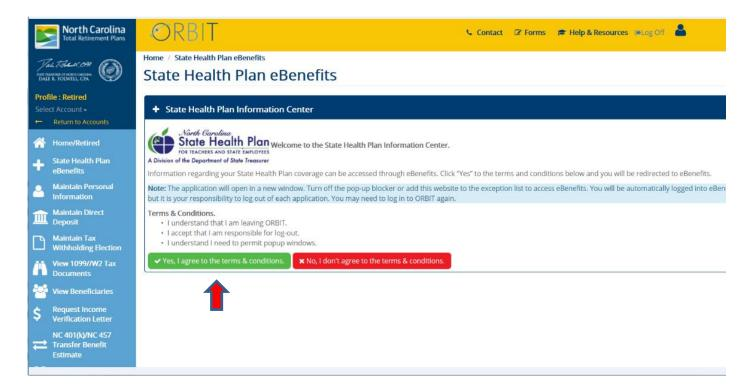


4. Once logged in to your ORBIT account, select the **State Health Plan eBenefits** menu item on the left side of the screen or in the green box below.

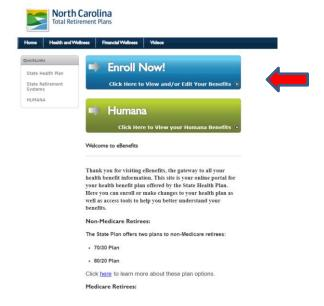




5. You will be asked to agree to the **Terms and Conditions** to continue. Please be sure to turn off your pop-up blocker or accept pop-ups from this website. You will not be able to continue until this has been completed.

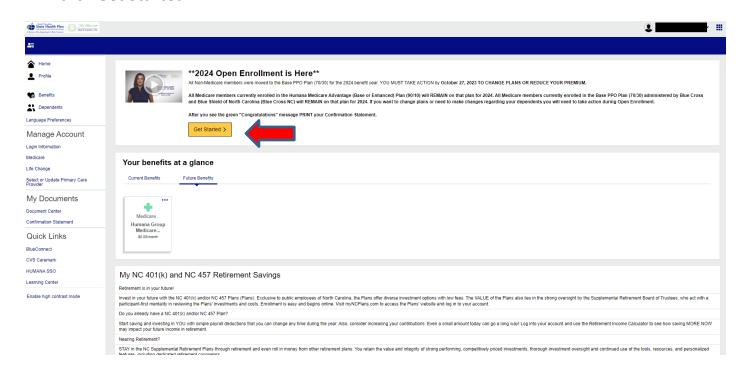


6. After clicking on "Yes I agree to the terms & conditions" you will see the screen below and may begin the enrollment process by clicking on "Enroll Now."



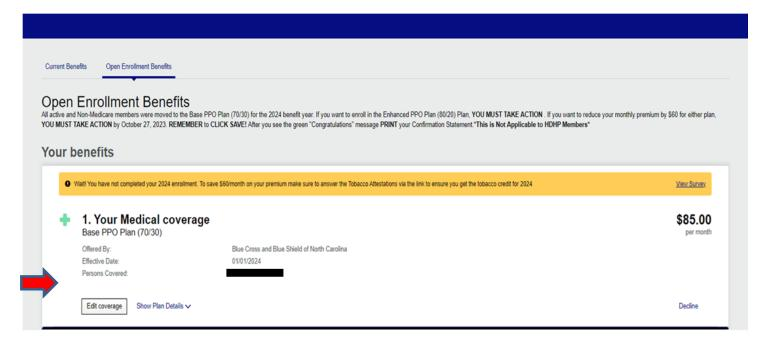


7. Once you are in eBenefits, you will see a link under "Manage Account" where you can **Select or Update your Primary Care Provider** information right on the Home Page. Then click **Get Started.**

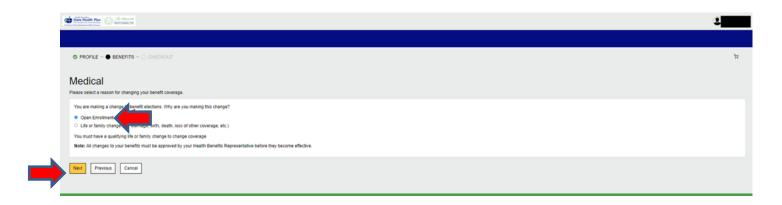




8. Click Edit Coverage.

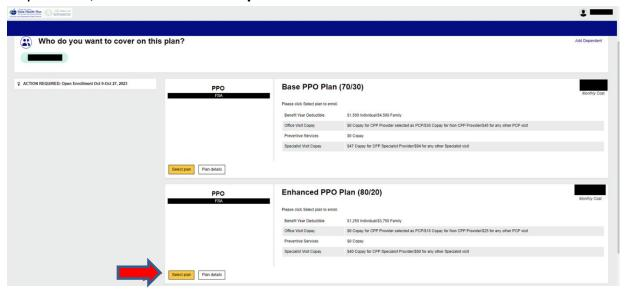


9. Select Open Enrollment as the reason for making your change. Then click Next.

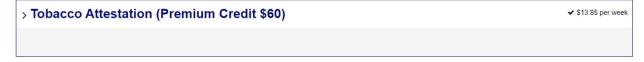




10.Choose a health plan option and click **Select Plan**. *Please note: All Non-Medicare members have been moved to the Base PPO Plan (70/30). If you want to select the Enhanced PPO Plan (80/20), scroll down to that plan and click Select Plan.* If you need to add a dependent, click on the **Add Dependent** link and follow the instructions.



11.On the Tobacco Attestation page, select the appropriate answer. This is necessary if you want to reduce your premium in the Enhanced PPO Plan (80/20) only. The Base PPO Plan (70/30) remains premium-free for eligible retirees. Then click **Next**.



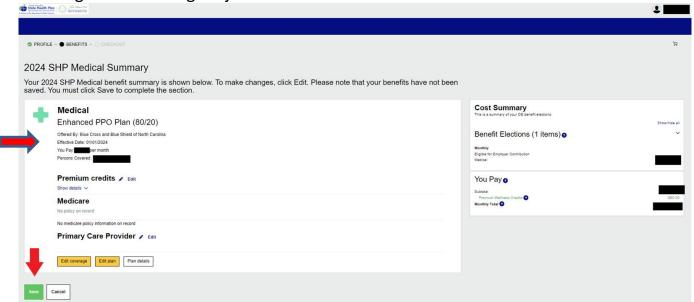
I attest that I am NOT a tobacco user (includes cigarettes, cigars, pipes, chewing tobacco, snuff, vaping or any product containing nicotine). Or if I am a tobacco user, I agree to complete at least one tobacco cessation counseling session by November 30, 2023. (Please note: You may lose your \$60 monthly premium credit if you do not visit a Primary Care Provider for a tobacco cessation counseling session as agreed by November 30, 2023.) As part of this attestation, I understand that making a false statement, representation or attestation could result in my termination from State Health Plan coverage. I also agree to cooperate with the Plan in any efforts to verify my tobacco status.

Select the appropriate response below:

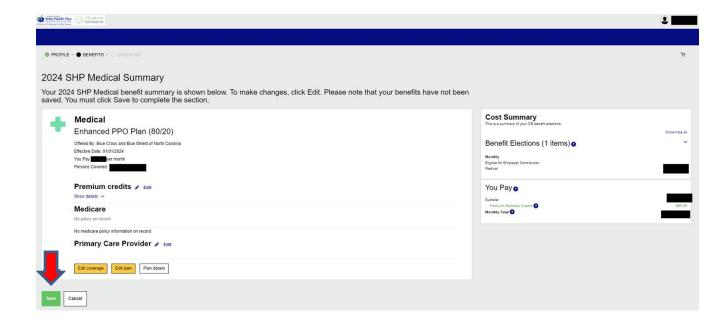




12. Once your plan has been selected, click **Save**. Make sure you have a Primary Care Provider (PCP) selected. <u>Click here</u> to find out more about the savings you can receive by selecting a Clear Pricing Project PCP.

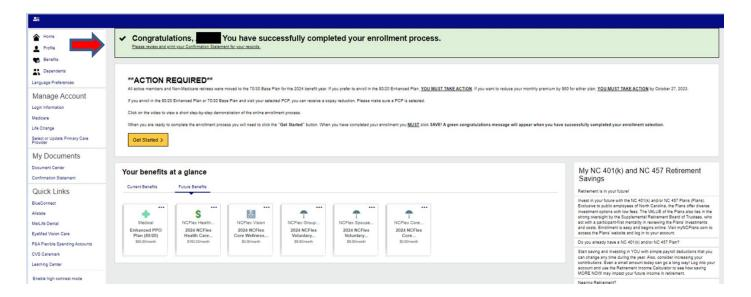


13. Click Save Changes to confirm your elections and return to the Home page.





14. A green congratulations message will appear once you have successfully completed your enrollment. Click on the "Confirmation Statement" to access a printable version of all your benefits for your records.



Need Assistance? Please call the Eligibility and Enrollment Support Center at 855-859-0966. During Open Enrollment, the Support Center is offering extended hours: Monday-Friday 8 a.m. - 10 p.m. and Saturdays 8 a.m. - 5 p.m.